

S.S.T. College of Arts & Commerce

(Affiliated to University of Mumbai, Mumbai) Ulhasnagar - 421 004, Dist. Thane.

TEACHERS FEEDBACK



2018-19

FEEDBACK ANALYSIS AND ACTION TAKEN REPORT

TEACHER FEEDBACK SYSTEM

Summary of the feedback system followed at SST COLLEGE OF ARTS & COMMERCE

Teacher's feedback is collected through individual discussion, carefully listening to teacher's issues raised in the meeting of teachers' association and by close interaction with the elected representatives of teachers.





TEACHERS FEEDBACK - DATA ANALYSIS & INTERPRETATION

Question 1 - Syllabus is suitable for the course.

	Strongly Agree	Agree	Neutral	Disagree	Strongly Disagree	Total
No of Teachers	23	20	16	4	1	64
Percentage	35.94	31.25	25	6.25	1.56	100
Weighted Score	115	80	48	8	1	252
Weighted mean score						

Table 1 reveals that 35.94% of teachers strongly agree that the course syllabus is suitable for the course. 31.25% of teachers agree for the same. 25% of teachers' views are neutral. 6.25% of teachers disagree 1.56% of teachers strongly disagree that the course syllabus is suitable for the course.

The results to Question 1 are presented below in diagram as shown in Fig.1

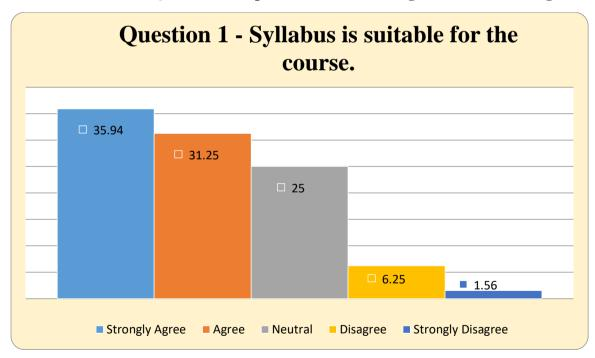


Fig1 Represents Percentage of responses on Question 1.

Here, it is also observed that the Weighted Mean Score of Question 1 is 3.93 which lies between the Likert range 3.4 to 4.2 i.e. range for "Agree" so, it can be concluded that the course syllabus is suitable for the course.





Question 2 -	Is there a goo	od academic	flexibility i	n the curriculum?

	Strongly Agree	Agree	Neutral	Disagree	Strongly Disagree	Total
No of Teachers	25	18	13	8	0	64
Percentage	39.06	28.13	20.31	12.5	0	100
Weighted Score	125	72	39	16	0	252
Weighted mean score						

Table 2 shows that 39.06% of teachers strongly agree that there is a good academic flexibility in the curriculum. 28.13% of teachers agree for the same. 20.31% of teachers' views are neutral. 12.5% of teachers disagree that there is a good academic flexibility in the curriculum.

The results to Question 2 are presented below in diagram as shown in Fig.2

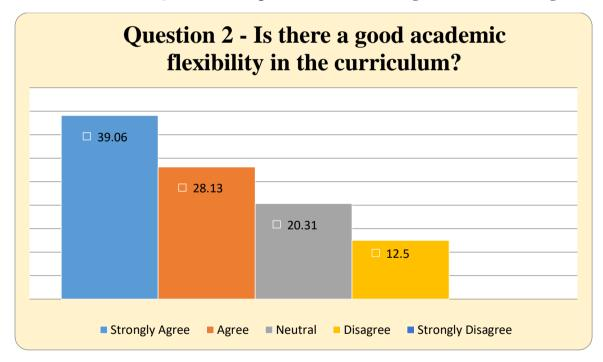


Fig2 Represents Percentage of responses on Question 2 for the assigned subject.

Here, it is also observed that the Weighted Mean Score of Question 2 is 3.93 which lies between the Likert range 3.4 to 4.2 i.e. range for "Agree" so, it can be concluded that there is a good academic flexibility in the curriculum.





Question 3 - Aims and o	bjectives of the	e syllabi are	well defined	and clear to	teachers
and students.					

	Strongly Agree	Agree	Neutral	Disagree	Strongly Disagree	Total
No of Teachers	21	20	15	8	0	64
Percentage	32.81	31.25	23.44	12.5	0	100
Weighted Score	105	80	45	16	0	246
Weighted mean score						

Table 3 shows that 32.81% of teachers strongly agree that the aims and objectives of the course are well defined and clear for the assigned subject 31.25% of teachers agree for the same. 23.44% of teachers' views are neutral. 12.5% of teachers disagree that the aims and objectives of the course are well defined and clear for the assigned subject.

The results to Question 3 are presented below in diagram as shown in Fig.3

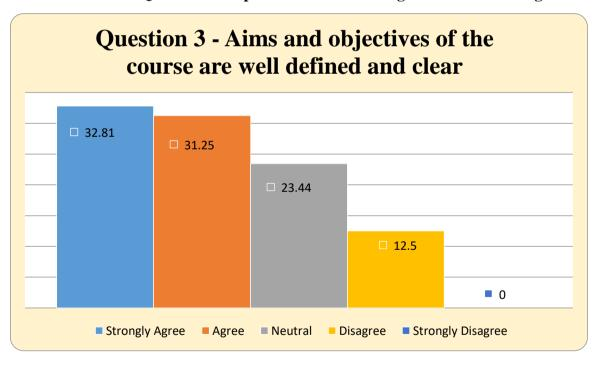


Fig3 Represents Percentage of responses on Question 3 for the assigned subject.

Here, it is also observed that the Weighted Mean Score of Question 3 is 3.84 which lies between the Likert range 3.4 to 4.2 i.e. range for "Agree" so, it can be concluded that the aims and objectives of the course are well defined and clear for the assigned subject.





3.78

	Strongly Agree	Agree	Neutral	Disagree	Strongly Disagree	Total
No of Teachers	20	19	17	7	1	64
Percentage	31.25	29.69	26.56	10.94	1.56	100
Weighted Score	100	76	51	14	1	242

Question 4 - Course content is followed by corresponding reference materials.

Weighted mean score

Table 4 shows that 31.25% of teachers strongly agree that the course content is followed by corresponding reference materials for the assigned subject 29.69% of teachers agree for the same. 26.56% of teachers' views are neutral. 10.94% of teachers disagree and 1.56% of teachers strongly disagree that the course content is followed by corresponding reference materials.



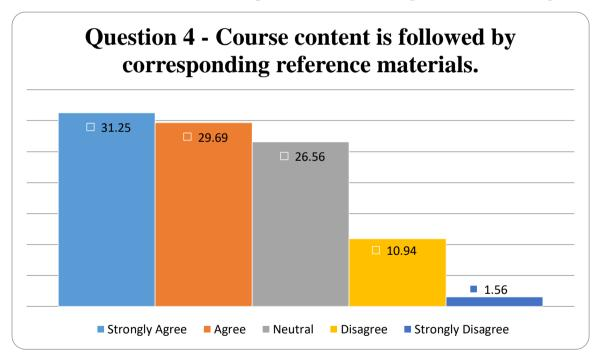


Fig4 Represents Percentage of responses on Question 4 for the assigned subject.

Here, it is also observed that the Weighted Mean Score of Question 4 is 3.78 which lies between the Likert range 3.4 to 4.2 i.e. range for "Agree" so, it can be concluded that the course content is followed by corresponding reference materials for the assigned subject.



	Strongly Agree	Agree	Neutral	Disagree	Strongly Disagree	Total
No of Teachers	24	15	15	4	6	64
Percentage	37.5	23.44	23.44	6.25	9.38	100
Weighted Score	120	60	45	8	6	239
Weighted mean score						

Table 5 shows that 37.5% of teachers strongly agree that a sufficient number of prescribed books is available in the Library. 23.44% of teachers agree for the same. 23.44% of teachers' views are neutral. 6.25% of teachers disagree and 9.38% of teachers strongly disagree that the curriculum accommodates the courses with experiential learning.

The results to Question 5 are presented below in diagram as shown in Fig.5

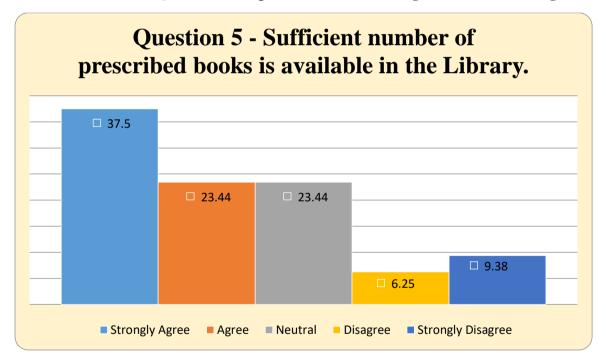


Fig5 Represents Percentage of responses on Question 5 for the assigned subject.

Here, it is also observed that the Weighted Mean Score of Question 5 is 3.73 which lies between the Likert range 3.4 to 4.2 i.e. range for "Agree" so, it can be concluded that sufficient number of prescribed books is available in the Library.





	Strongly Agree	Agree	Neutral	Disagree	Strongly Disagree	Total
No of Teachers	24	20	16	2	2	64
Percentage	37.5	31.25	25	3.13	3.13	100
Weighted Score	120	80	48	4	2	254
Weighted mean score						

Table 6 shows that 37.5% of teachers strongly agree that the course/syllabus has a good balance between theory and practical. 31.25% of teachers agree for the same. 25% of teachers' views are neutral. 3.13% of teachers disagree and 3.13% of teachers strongly disagree that the course/syllabus has a good balance between theory and practical.

The results to Question 6 are presented below in diagram as shown in Fig.6

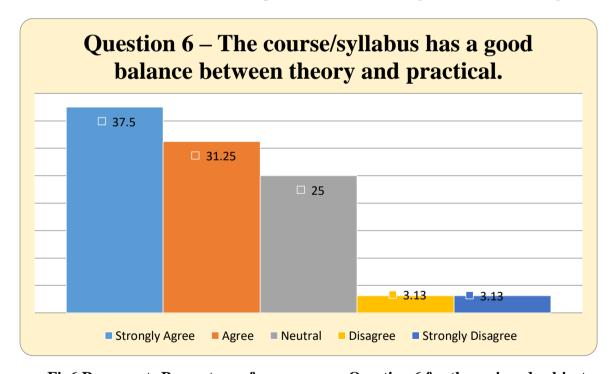


Fig6 Represents Percentage of responses on Question 6 for the assigned subject.

Here, it is also observed that the Weighted Mean Score of Question 6 is 3.96 which lies between the Likert range 3.4 to 4.2 i.e. range for "Agree" so, it can be concluded that the course/syllabus has a good balance between theory and practical.





Question 7 – The course/syllabus has made me interested in the subject area.							
	Strongly Agree	Agree	Neutral	Disagree	Strongly Disagree	Total	

	Strongly Agree	Agree	Neutral	Disagree	Strongly Disagree	Total
No of Teachers	23	17	12	10	2	64
Percentage	35.94	26.56	18.75	15.63	3.13	100
Weighted Score	115	68	36	20	2	241
Weighted mean score						

Table 7 shows that 35.94% of teachers strongly agree that the course/syllabus has made me interested in the subject area. 26.56% of teachers agree for the same. 18.75% of teachers' views are neutral. 15.63% of teachers disagree and 3.13% of teachers strongly disagree that the course/syllabus has made me interested in the subject area.

The results to Question 7 are presented below in diagram as shown in Fig.7

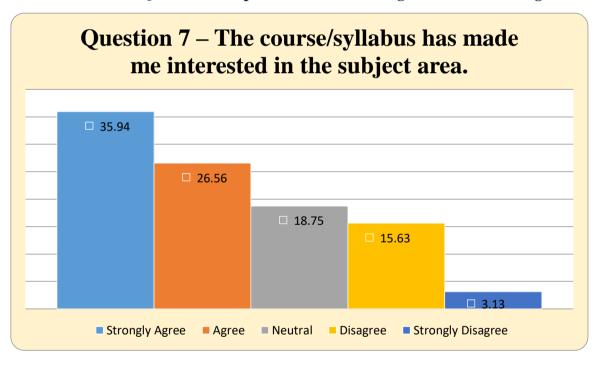


Fig7 Represents Percentage of responses on Question 7 for the assigned subject.

Here, it is also observed that the Weighted Mean Score of Question 7 is 3.76 which lies between the Likert range 3.4 to 4.2 i.e. range for "Agree" so, it can be concluded that the course/syllabus has made me interested in the subject area.





Question 8 – The course/syllabus of this subject increased my knowledge and
perspective in the subject area.

	Strongly Agree	Agree	Neutral	Disagree	Strongly Disagree	Total
No of Teachers	21	19	18	2	4	64
Percentage	32.81	29.69	28.13	3.13	6.25	100
Weighted Score	105	76	54	4	4	243
Weighted mean score						3.79

Table 8 shows that 32.81% of teachers strongly agree that the course/syllabus of this subject increased my knowledge and perspective in the subject area. 29.69% of teachers agree for the same. 28.13% of teachers' views are neutral. 3.13% of teachers disagree and 6.25% of teachers strongly disagree that the course/syllabus of this subject increased my knowledge and perspective in the subject area.

The results to Question 8 are presented below in diagram as shown in Fig.8

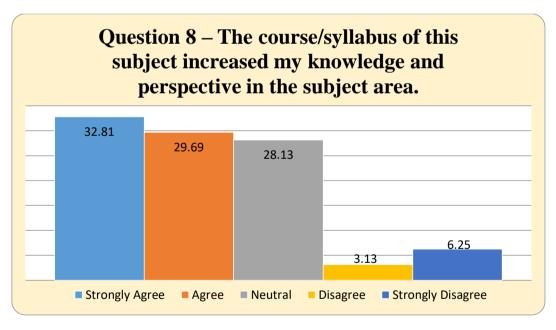


Fig8 Represents Percentage of responses on Question 8 for the assigned subject.

Here, it is also observed that the Weighted Mean Score of Question 8 is 3.79 which lies between the Likert range 3.4 to 4.2 i.e. range for "Agree" so, it can be concluded that the course/syllabus of this subject increased my knowledge and perspective in the subject area.



ACTION TAKEN REPORTS

Sr. No.	Issued Raised	Action Taken
1.	Content for Research Paper and practical applicability	To update and enhance the research skills of the faculty members, the college came up with many online methods of learning. As a result, MOOCs under Swayam were arranged for the teachers and specific guidelines were given. Many research-based seminars also became a part of this training process which highlighted new trends in the field of Research Paper and Thesis Writing Methodology.
2.	Course increased my knowledge and prompted research	Teachers were invited to attend different sessions on Intellectual Property Rights, Copyrights (Patent), etc. so that they could experiment with their fields and confidently publish research papers without the fear of losing authorship.



