

5.S.T. College of Arts & Commerce

(Affiliated to University of Mumbai, Mumbai) Ulhasnagar - 421 004, Dist. Thane.

TEACHERS FEEDBACK



2016-17

FEEDBACK ANALYSIS AND ACTION TAKEN **REPORT**

TEACHER FEEDBACK SYSTEM

Summary of the feedback system followed at SST COLLEGE OF ARTS & COMMERCE

Teacher's feedback is collected through individual discussion, carefully listening to teacher's issues raised in the meeting of teachers' association and by close interaction with the elected representatives of teachers.



S.S.T COLLEGE OF ARTS
& COMMERCE ULHASNAGAR-4

TEACHERS FEEDBACK – DATA ANALYSIS & INTERPRETATION

Question 1 - Syllabus is suitable for the course.

	Strongly Agree	Agree	Neutral	Disagree	Strongly Disagree	Total
No of Teachers	16	17	15	6	0	54
Percentage	29.63	31.48	27.78	11.11	0	100
Weighted Score	80	68	45	12	0	205
Weighted mean score						3.79

Table 1 reveals that 29.63% of teachers strongly agree that the course syllabus is suitable for the course. 31.48% of teachers agree for the same. 27.78% of teachers' views are neutral. 11.11% of teachers disagree that the course syllabus is suitable for the course.

The results to Question 1 are presented below in diagram as shown in Fig.1

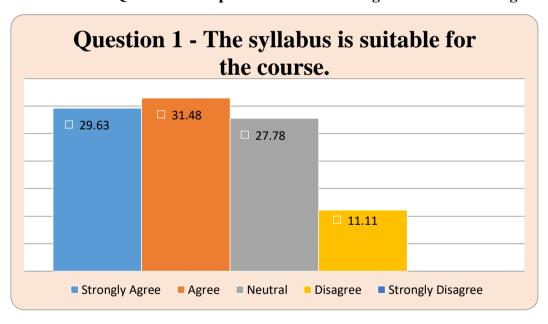


Fig1 Represents Percentage of responses on Question 1.

Here, it is also observed that the Weighted Mean Score of Question 1 is 3.79 which lies between the Likert range 3.40 to 4.20 i.e. range for "Agree" so, it can be concluded that the course syllabus is suitable for the course.

S.S.T COLLEGE OF ARTS & COMMERCE ULHASNAGAR-4

	Strongly Agree	Agree	Neutral	Disagree	Strongly Disagree	Total
No of Teachers	17	14	13	9	1	54
Percentage	31.48	25.93	24.07	16.67	1.85	100
Weighted Score	85	56	39	18	1	199
Weighted mean score					3.68	

Question 2 - Is there a good academic flexibility in the curriculum?

Table 2 shows that 31.48% of teachers strongly agree that there is a good academic flexibility in the curriculum. 25.93% of teachers agree for the same. 24.07% of teachers' views are neutral. 16.67% of teachers disagree and 1.85% of teachers strongly disagree that there is a good academic flexibility in the curriculum.



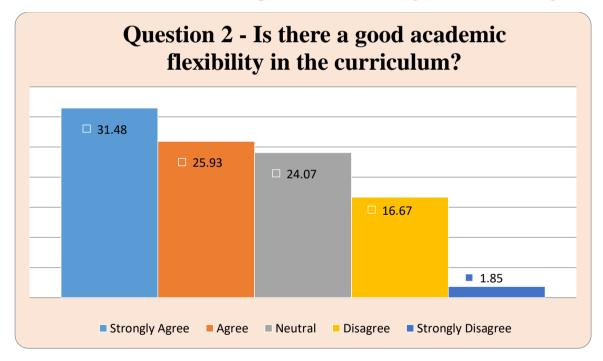


Fig2 Represents Percentage of responses on Question 2 for the assigned subject.

Here, it is also observed that the Weighted Mean Score of Question 2 is 3.68 which lies between the Likert range 3.4 to 4.2 i.e. range for "Agree" so, it can be concluded that there is a good academic flexibility in the curriculum.

eq:Question 3-Aims and objectives of the syllabi are well defined and clear to teachers
and students.

	Strongly Agree	Agree	Neutral	Disagree	Strongly Disagree	Total
No of Teachers	19	13	13	9	0	54
Percentage	35.19	24.07	24.07	16.67	0	100
Weighted Score	95	52	39	18	0	204
Weighted mean score					3.77	

Table 3 shows that 35.19% of teachers strongly agree that the aims and objectives of the course are well defined and clear for the assigned subject 24.07% of teachers agree for the same. 24.07% of teachers' views are neutral. 16.67% of teachers disagree and that the aims and objectives of the course are well defined and clear for the assigned subject.

The results to Question 3 are presented below in diagram as shown in Fig.3




Fig3 Represents Percentage of responses on Question 3 for the assigned subject.

Here, it is also observed that the Weighted Mean Score of Question 3 is 3.77 which lies between the Likert range 3.4 to 4.2 i.e. range for "Agree" so, it can be concluded that the aims and objectives of the course are well defined and clear for the assigned subject.





	Strongly Agree	Agree	Neutral	Disagree	Strongly Disagree	Total
No of Teachers	20	14	13	7	0	54
Percentage	37.04	25.93	24.07	12.96	0	100
Weighted Score	100	56	39	14	0	209
Weighted mean score					3.87	

Question 4 - Course content is followed by corresponding reference materials.

Table 4 shows that 37.04% of teachers strongly agree that the course content is followed by corresponding reference materials for the assigned subject 25.93% of teachers agree for the same. 24.07% of teachers' views are neutral. 12.96% of teachers disagree and that the course content is followed by corresponding reference materials.



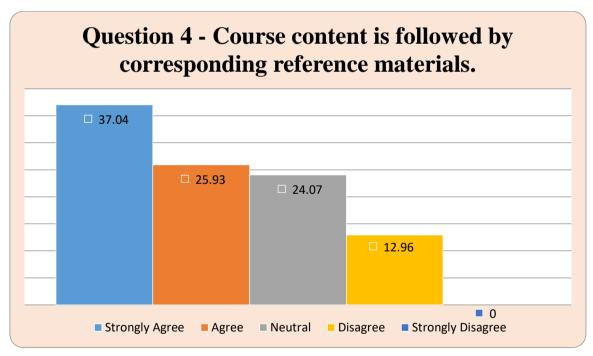


Fig4 Represents Percentage of responses on Question 4 for the assigned subject.

Here, it is also observed that the Weighted Mean Score of Question 4 is 3.87 which lies between the Likert range 3.4 to 4.2 i.e. range for "Agree" so, it can be concluded that the course content is followed by corresponding reference materials for the assigned subject.





	Strongly Agree	Agree	Neutral	Disagree	Strongly Disagree	Total
No of Teachers	19	16	13	4	2	54
Percentage	35.19	29.63	24.07	7.41	3.7	100
Weighted Score	95	64	39	8	2	208
Weighted mean score					3.85	

Question 5 - Sufficient number of prescribed books is available in the Library.

Table 5 shows that 35.19% of teachers strongly agree that a sufficient number of prescribed books is available in the Library. 29.63% of teachers agree for the same. 24.07% of teachers' views are neutral. 7.41% of teachers disagree and 3.7% of teachers strongly disagree that the curriculum accommodates the courses with experiential learning.

The results to Question 5 are presented below in diagram as shown in Fig.5

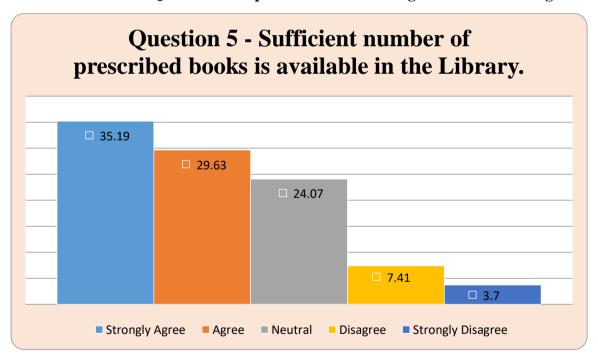


Fig5 Represents Percentage of responses on Question 5 for the assigned subject.

Here, it is also observed that the Weighted Mean Score of Question 5 is 3.85 which lies between the Likert range 3.4 to 4.2 i.e. range for "Agree" so, it can be concluded that sufficient number of prescribed books is available in the Library.



	Strongly Agree	Agree	Neutral	Disagree	Strongly Disagree	Total
No of Teachers	19	17	14	4	0	54
Percentage	35.19	31.48	25.93	7.41	0	100
Weighted	95	68	42	8	0	213

Question 6 – The course/syllabus has a good balance between theory and practical.

Weighted mean score 3.94

Table 6 shows that 35.19% of teachers strongly agree that the course/syllabus has a good balance between theory and practical. 31.48% of teachers agree for the same. 25.93% of teachers' views are neutral. 7.41% of teachers disagree and that the course/syllabus has a good balance between theory and practical.

The results to Question 6 are presented below in diagram as shown in Fig.6

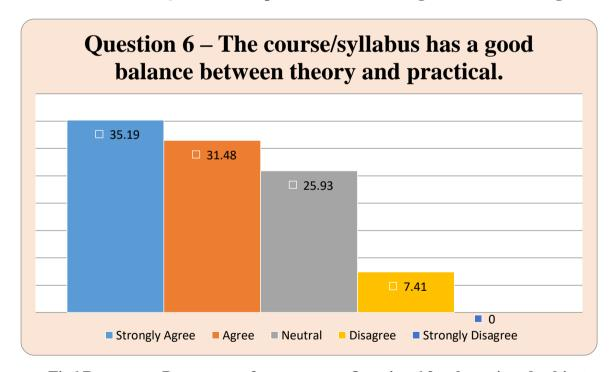


Fig6 Represents Percentage of responses on Question 6 for the assigned subject.

Here, it is also observed that the Weighted Mean Score of Question 6 is 3.94 which lies between the Likert range 3.4 to 4.2 i.e. range for "Agree" so, it can be concluded that the course/syllabus has a good balance between theory and practical.





	Strongly Agree	Agree	Neutral	Disagree	Strongly Disagree	Total
No of Teachers	18	17	14	5	0	54
Percentage	33.33	31.48	25.93	9.26	0	100
Weighted Score	90	68	42	10	0	210
Weighted mean score					3.88	

Question 7 – The course/syllabus has made me interested in the subject area.

Table 7 shows that 33.33% of teachers strongly agree that the course/syllabus has made me interested in the subject area. 31.48% of teachers agree for the same. 25.93% of teachers' views are neutral. 9.26% of teachers disagree and that the course/syllabus has made me interested in the subject area.

The results to Question 7 are presented below in diagram as shown in Fig.7

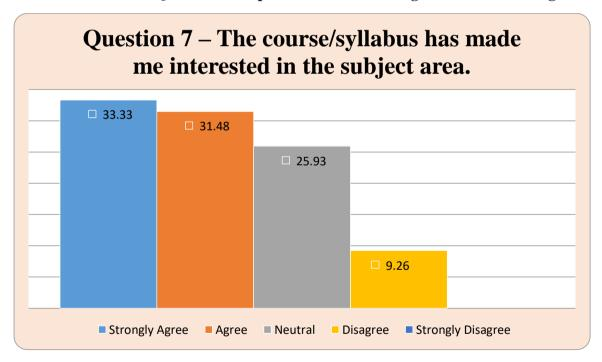


Fig7 Represents Percentage of responses on Question 7 for the assigned subject.

Here, it is also observed that the Weighted Mean Score of Question 7 is 3.88 which lies between the Likert range 3.4 to 4.2 i.e. range for "Agree" so, it can be concluded that the course/syllabus has made me interested in the subject area.



Question 8 – The course/syllabus of this subject increased my knowledge and
perspective in the subject area.

	Strongly Agree	Agree	Neutral	Disagree	Strongly Disagree	Total
No of Teachers	21	18	11	2	2	54
Percentage	38.89	33.33	20.37	3.7	3.7	100
Weighted Score	105	72	33	4	2	216
Weighted mean score					4	

Table 8 shows that 38.89% of teachers strongly agree that the course/syllabus of this subject increased my knowledge and perspective in the subject area. 33.33% of teachers agree for the same. 20.37% of teachers' views are neutral. 3.7% of teachers disagree and 3.7% of teachers strongly disagree that the course/syllabus of this subject increased my knowledge and perspective in the subject area.

The results to Question 8 are presented below in diagram as shown in Fig.8

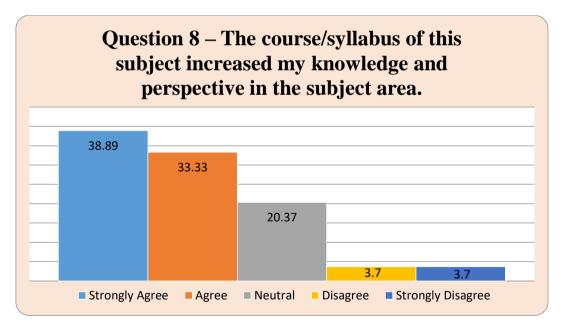


Fig8 Represents Percentage of responses on Question 8 for the assigned subject.

Here, it is also observed that the Weighted Mean Score of Question 8 is 4 which lies between the Likert range 3.4 to 4.2 i.e. range for "Agree" so, it can be concluded that the course/syllabus of this subject increased my knowledge and perspective in the subject area.





ACTION TAKEN REPORTS

Sr. No.	Issues Raised	Action Taken
1	Balance in curriculum between theory and practical	The college is affiliated to the University of Mumbai. As a result, we lack the flexibility to alter the course structure, so the college has written a letter to the university regarding the upgrade of the syllabus.
2	Scope for research	The teachers felt a need to upgrade themselves with the recent trends in research writing and methodology. Thus, a seminar was organised on March 13th, 2016 which highlighted new advancements in the said field and boosted the faculty's interest and confidence.



